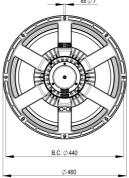
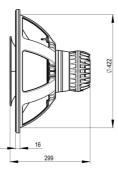


**18HTX100** 8Ω

# Triaxials - 18.0 Inches



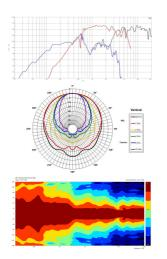


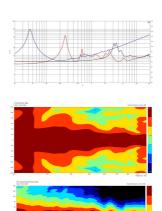


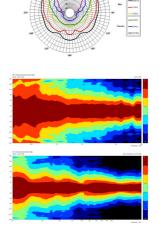
- 100 dB (LF), 110 dB (MF/HF) sensitivity
- 1600 W continuous program power capacity
- 60°x40° nominal coverage
- 44 18000 Hz response
- FEA optimized horn flare for improved acoustic loading and controlled coverage
- Double silicone spider with optimized compliance
- Aluminium demodulating ring for very low distortion



## Triaxials- 18.0 Inches







#### **SPECIFICATIONS**

Nominal Diameter	460.0 mm (18.0 in)
Frequency Range	44.0 - 18000.0 Hz
Dispersion Angle <sup>1</sup>	60°x40 °
Woofer Cone Treatment TWP	Waterproof Both Sides
Magnet Material	Neodymium Ring

#### SPECIFICATIONS LF UNIT

LF Nominal Impedance	8 Ω
LF Nominal Power Handling	2 800 W
LF Continuous Power Handli	ling <sup>3</sup> 1600 W
LF Minimum Impedance	6.6 Ω
LF Sensitivity <sup>4</sup>	100.0 dB
LF Voice Coil Diameter	100.0 mm (4.0 in)
LF Winding Material	Aluminium
LF Former Material	Glass Fibre
LF Winding Depth	25.1 mm (1.0 in)
LF Magnetic Gap Depth	10.2 mm (0.4 in)
LF Flux Density	1.5 T

### SPECIFICATIONS HF UNIT

HF Nominal Impedance	8 Ω
HF Minimum Impedance	9.0 Ω
HF Nominal Power Handling <sup>5</sup>	80 W
HF Continuous Power Handling <sup>6</sup>	160 W
HF Sensitivity (1W/1m) <sup>7</sup>	110.0 dE
HF Frequency Range	3.5 - 18.0 kHz
HF Recommended Crossover <sup>8</sup>	4.0 kHz
HF Voice Coil Diameter	65 mm (2.5 in)
HF Winding Material	Aluminium
HF Inductance	0.1 mF
Hf diaphragm material	HT Polyme
HF Flux Density	2.14 T
HF Magnet Material Neodyn	nium Inside Slug

## **SPECIFICATIONS MF UNIT**

	8 Ω
MF Nominal Impedance	0 12
MF Minimum Impedance	6.0 Ω
MF Nominal Power Handling <sup>9</sup>	110 W
MF Continuous Power Handlin	g <sup>10</sup> 220 W
MF Sensitivity (1W/1m) <sup>11</sup>	110.0 dB
MF Frequency Range	0.5 - 5.5 kHz
MF Recommended Crossover	12 0.6 kHz
MF Voice Coil Diameter	100 mm (4.0 in)
MF Winding Material	Aluminium
MF Inductance	0.21 mH
Mf diaphragm material	HT Polymer
MF Flux Density	1.9 T
MF Magnet Material	Neodymium Ring

# PARAMETERS<sup>13</sup>

Resonance Frequency	44.0 Hz
Re	5.4 Ω
Qes	0.34
Qms	6.3
Qts	0.32
Vas	173.0 dm <sup>3</sup> (6.11 ft <sup>3</sup> )
Sd	1210.0 cm <sup>2</sup> (187.55 in <sup>2</sup> )
ηο	4.3 %
Xmax	± 10.0 mm
Xvar	± 13.0 mm
Mms	158.5 g
BI	26.3 Txm
Le	1.16 mH
EBP	129 Hz

## MOUNTING AND SHIPPING INFO

Overall Diameter	460.0 mm (18.11 in)
Bolt Circle Diameter	440.0 mm (17.32 in)
Baffle Cutout Diameter	423.0 mm (16.65 in
Depth	299.0 mm (11.77 in
Flange and Gasket Thickne	ess 16.0 mm (0.63 in
Net Weight	12.4 kg (27.34 lb)

### SERVICE KIT

MMDDCX464HF8 HF replacement diaphragm MMDDCX464MF8 MF replacement diaphragm

- Included by -6 dB down points.
   Included Power on Continuous Program is defined as 3 dB greater than the Nominal rating.

  Applied RMS Voltage is set to 2.83V

  12 dB/oct. or higher slope high-pass filter.

- 12 dB/oct. or higher slope high-pass filter.
   2 hour test made with continuous pink noise signal within the range from the recommended crossover frequency to 20 kHz. Power calculated on rated minimum impedance.
   10. Power on Continuous Program is defined as 3 dB greater than the Nominal rating.
   11. Applied RMS Voltage is set to 2.83V
   12 dB/oct. or higher slope high-pass filter.
   13. Thiele-Small parameters are measured after a high level 20 Hz sine wave preconditioning test.