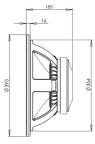
15TBX100

LF Drivers - 15.0 Inches





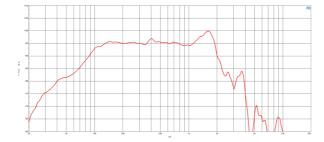


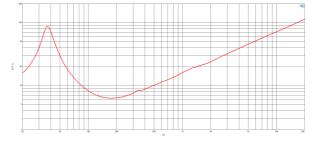
- 2000 W continuous program power capacity
- 100 mm (4 in) copper voice coil
- 35 1500 Hz response
- 96 dB sensitivity
- Aluminium demodulating ring allows a very low distortion figure
- Double silicone spider with optimized compliance
- Ventilated voice coil gap for reduced power compression



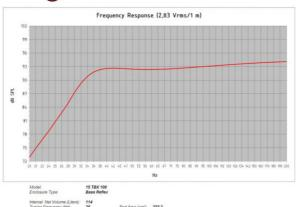
15TBX100

LF Drivers- 15.0 Inches









Internal Med Volume (Lines): 114
Image Frequency (19t.): 35 Post Area (cm?): 222.3
Frequency (1,348) (Hz): 35.8 Post Area (cm?): 222.2
Excursion Limited Maximum SPL at 1 meter (cll): 118.8 equal to 334.5 Wats: (Bass Band Power Rating): 118.8 equal to 1000.0 Wats: (Idid Band Power Rating): 118.8 equal to 1000.0 Wats:

SPECIFICATIONS

Nominal Diameter	380 mm (15.0 in)
Nominal Impedance	8 Ω
Minimum Impedance	6.2 Ω
Nominal Power Handling ¹	1000 W
Continuous power handling ²	2000 W
Sensitivity (1W/1m) ³	96.0 dB
Frequency Range	35 - 1500 Hz
Voice Coil Diameter	100 mm (4.0 in)
Winding Material	Copper
Former Material	Glass Fibre
Winding Depth	25.0 mm (1.0 in)
Magnetic Gap Depth	12.0 mm (0.5 in)
Flux Density	1.1 T

DESIGN

Surround Shape	Triple Roll
Cone Shape	Radial
Magnet Material	Ferrite
Spider	Double Silicone
Pole Design	T-Pole
Woofer Cone Treatment TWP V	Waterproof Both Sides
Recommended Enclosure	114.0 dm ³ (4.03 ft ³)
Recommended Tuning	35 Hz

PARAMETERS⁴

35 Hz
5.1 Ω
0.3
5.2
0.28
113.0 dm ³ (3.8 ft ³)
855.0 cm ² (132.5 in ²)
1.95 %
± 9.0 mm
± 11.0 mm
163.0 g
25.5 Txm
1.6 mH
116 Hz

MOUNTING AND SHIPPING INFO

SERVICE KIT

Overall Diameter	393 mm (15.5 in)
Bolt Circle Diameter	374 mm (14.7 in)
Baffle Cutout Diameter	354.0 mm (13.9 in)
Depth	181 mm (7.1 in)
Flange and Gasket Thickne	ess 16 mm (0.62 in)
Air Volume Occupied by Dri	
	5.4 dm ³ (0.19 ft ³)
Net Weight	12.3 kg (27.1 lb)
Shipping Units	1
Shipping Weight	13.6 kg (29.98 lb)
Shipping Box 425x425x224 mm (2	16 73x16 73x8 82 in)

- 2 hours test made with continuous pink noise signal within the range Fs-10Fs. Power calculated on rated minumum impedance. Loudspeaker in free air.
 Power on Continuous Program is defined as 3 dB greater than the Nominal rating.
 Applied RMS Voltage is set to 2.83 V for 8 ohms Nominal Impedance.
 Thiele-Small parameters are measured after a high level 20 Hz sine wave preconditioning test.