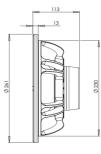


10NW64 8Ω

LF Drivers - 10.0 Inches



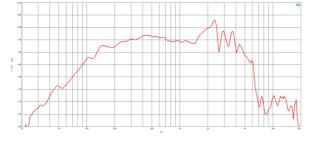


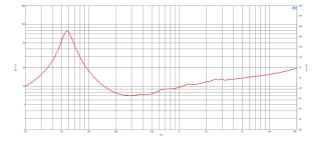


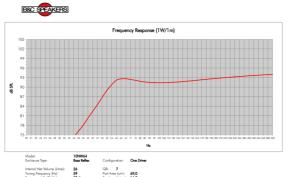
- 600 W continuous program power capacity
- 64 mm (2.5 in) copper voice coil
- 60 2500 Hz response
- 96 dB sensitivityNeodymium magnet allows a very light yet powerful motor assembly
- Shorting copper cap for extended HF response
- Ventilated voice coil gap for reduced power compression



LF Drivers- 10.0 Inches







SPECIFICATIONS

250 mm (10.0 in) Nominal Diameter 8 Ω Nominal Impedance 6.5 Ω Minimum Impedance 300 W Nominal Power $\mathsf{Handling}^1$ 600 W Continuous power handling² 96.0 dB Sensitivity (1W/1m)³ 60 - 2500 Hz Frequency Range 64 mm (2.5 in) Voice Coil Diameter Copper Winding Material Glass Fibre Former Material 16.0 mm (0.62 in) Winding Depth 8.0 mm (0.31 in) Magnetic Gap Depth 1.25 T Flux Density

DESIGN

Surround Shape	Double Roll
Cone Shape	Exponential
Magnet Material	Neodymium Inside Slug
Spider	Single
Pole Design	Straight Pole
Woofer Cone Treatment TWP Waterproof Both Sides	
Recommended Enclosur	re $26.0 \text{ dm}^3 (0.92 \text{ ft}^3)$
Recommended Tuning	59 Hz

PARAMETERS⁴

Resonance Frequency	59 Hz
Re	5.2 Ω
Qes	0.27
Qms	4.3
Qts	0.26
Vas	22.0 dm ³ (0.78 ft ³)
Sd	320.0 cm ² (49.6 in ²)
ηο	1.6 %
Xmax	± 6.0 mm
Xvar	± 5.5 mm
Mms	47.0 g
BI	18.3 Txm
Le	0.65 mH
EBP	218 Hz

MOUNTING AND SHIPPING INFO

Overall Diameter	261 mm (10.28 in)
Bolt Circle Diameter	245 mm (9.6 in)
Baffle Cutout Diameter	230.0 mm (9.1 in)
Depth	113 mm (4.4 in)
Flange and Gasket Thickness	13 mm (0.5 in)
Air Volume Occupied by Driver 1.5 dm ³ (0.05 ft ³)	
Net Weight	2.9 kg (6.4 lb)
Shipping Units	1
Shipping Weight	3.5 kg (7.7 lb)
Shipping Box 295x314x175 mm (11	61x12.36x6.89 in)

SERVICE KIT

Recone kit	RCK10NW648

B&C Speakers s.p.a.

2 hours test made with continuous pink noise signal within the range Fs-10Fs. Power calculated on rated minumum impedance. Loudspeaker in free air.
Power on Continuous Program is defined as 3 dB greater than the Nominal rating.
Applied RMS Voltage is set to 2.83 V for 8 ohms Nominal Impedance.
Thiele-Small parameters are measured after a high level 20 Hz sine wave preconditioning test.