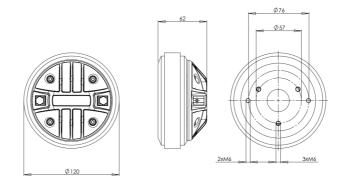




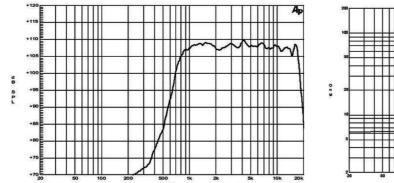


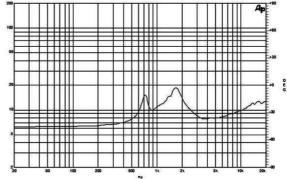
HF Drivers - 1.0 Inches





- 120 W continuous program power capacity
- 1' horn throat diameter
- 44 mm (1.7 in) aluminium voice coil
- Polyimide diaphragm
 1000 18000 Hz response
- 108.5 dB sensitivity





SPECIFICATIONS¹

Throat Diameter	25 mm (1.0 in)
Nominal Impedance	8 Ω
Minimum Impedance	7.8 Ω
Nominal Power Handling ²	60 W
Continuous power handling ³	120 W
Sensitivity (1W/1m) ⁴	108.5 dB
Frequency Range	1.0 - 18.0 kHz
Recommended Crossover ⁵	1.6 kHz
Voice Coil Diameter	44 mm (1.7 in)
Winding Material	Aluminium
Inductance	0.11 mH
Diaphragm Material	Polyimide
Flux Density	1.85 T
Magnet Material	Ferrite

MOUNTING AND SHIPPING INFO

Overall Diameter

Depth

Net Weight

included

Shipping Units

Shipping Weight

SERVICE KIT

Two M6 holes 180° on 76 mm (3 in) diameter Three M6 holes 120° on 57 mm (2.2 in) diameter

Shipping Box 120x120x65 mm (4.72x4.72x2.56 in)

Other Details 3x M6 Mounting Studs with bolts and washers

120 mm (4.7 in)

62 mm (2.4 in)

2.15 kg (4.74 lb)

2.21 kg (4.87 lb)

1

Replacement diaphragm

MMDDE2508

- Driver mounted on B&C ME 45 horn. 2 hour test made with continuous pink noise signal within the range from the recommended crossover frequency to 20 kHz. Power calculated on rated 1. 2. Power on Continuous Program is defined as 3 dB greater than the Nominal rating.
 Applied RMS Voltage is set to 2.83 V for 8 ohms Nominal Impedance.
 12 dB/oct. or higher slope high-pass filter.