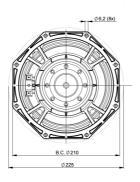
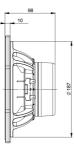


8NDL64 8Ω

LF Drivers - 8.0 Inches



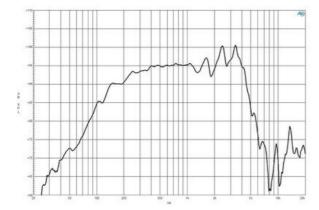


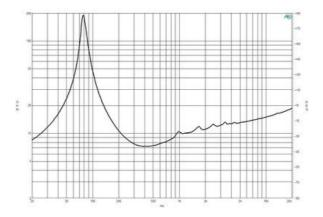


- 700 W continuous program power capacity
- 64 mm (2.5 in) copper voice coil
- 80 4000 Hz response
- 97 dB sensitivity
- Neodymium inside slug magnet assembly
- Shorting copper cap for extended HF response
- Ventilated voice coil gap for reduced power compression



LF Drivers- 8.0 Inches





SPECIFICATIONS

Nominal Diameter	200 mm (8.0 in)
Nominal Impedance	8 Ω
Minimum Impedance	7.2 Ω
Nominal Power Handling ¹	350 W
Continuous Power Handling ²	700 W
Sensitivity ³	97.0 dB
Frequency Range	80 - 4000 Hz
Voice Coil Diameter	64 mm (2.5 in)
Winding Material	Copper
Former Material	Glass Fibre
Winding Depth	14.0 mm (0.55 in)
Magnetic Gap Depth	8.0 mm (0.31 in)
Flux Density	1.25 T

DESIGN

Surround Shape	Double Roll
Cone Shape	Exponential
Magnet Material	Neodymium Inside Slug
Spider	Single
Pole Design	T-Pole
Woofer Cone Treatmen	t /P Waterproof Front Side
Recommended Enclosu	re 10.0 dm ³ (0.35 ft ³)
Recommended Tuning	85 Hz

PARAMETERS⁴

Resonance Frequency	80 Hz
Re	5.4 Ω
Qes	0.25
Qms	10.91
Qts	0.25
Vas	9.6 dm ³ (0.34 ft ³)
Sd	220.0 cm ² (34.1 in ²)
ηο	1.88 %
Xmax	4.5 mm
Xvar	5.0 mm
Mms	28.0 g
Bl	17.5 Txm
Le	0.62 mH
EBP	320 Hz

MOUNTING AND SHIPPING INFO

Overall Diameter	225 mm (8.8 in)	
Overall Diameter		
Bolt Circle Diameter	210 mm (8.3 in)	
Baffle Cutout Diameter	187.0 mm (7.4 in)	
Depth	95 mm (3.74 in)	
Flange and Gasket Thickness	10 mm (0.39 in)	
Air Volume Occupied by Driver		
	$1.5 \ dm^3 \ (0.05 \ ft^3)$	
Net Weight	2.8 kg (6.17 lb)	
Shipping Units	1	
Shipping Weight	3.25 kg (7.17 lb)	
Shipping Box 255x255x150 mm (10.04x10.04x5.91 in)		

SERVICE KIT

RCK008NDL648

- 2 hours test made with continuous pink noise signal within the range Fs-10Fs. Power calculated on rated nominal impedance. Loudspeaker in free air.
 Power on Continuous Program is defined as 3 dB greater than the Nominal rating.
 Applied RMS Voltage is set to 2.83 V for 8 ohms Nominal Impedance.
 Thiele-Small parameters are measured after a high level 20 Hz sine wave preconditioning test.